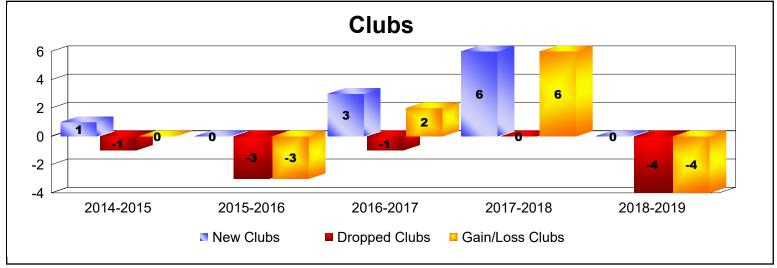
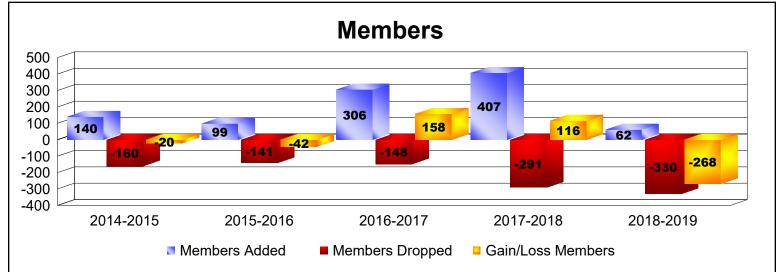
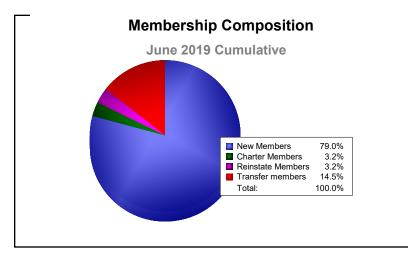
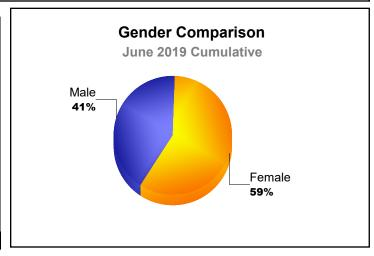
District O 1 As of June 2019 Cumulative

Year	New Clubs	Dropped Clubs	Gain/ Loss Clubs	New Members	Charter Members	Reinstate Members	Transfer Members	Total Member Added	Total Members Dropped	Gain/ Loss Members
2014-2015	1	-1	0	85	26	28	1	140	-160	-20
2015-2016	0	-3	-3	96	0	2	1	99	-141	-42
2016-2017	3	-1	2	213	86	4	3	306	-148	158
2017-2018	6	0	6	241	140	22	4	407	-291	116
2018-2019	0	-4	-4	49	2	2	9	62	-330	-268
Average	2	-2	0	137	51	12	4	203	-214	-11









MBR0065 Page 1 of 1 10/23/2019 1:29:27PM